## TECHNICAL SPECIFICATIONS

## Frigidaire


### FS4BD Series R-410A High Efficiency Air Conditioner 13 SEER Residential System 1-1/2 – 5 Ton Capacity

Frigidaire now offers the choice of an air conditioner that uses a more efficient and environmentally friendly refrigerant designated R-410A. The FS4BD Series of air conditioners offers exceptional performance. The unit, when combined with our engineered coils or air handlers, offers a full line of quality, split system cooling equipment.



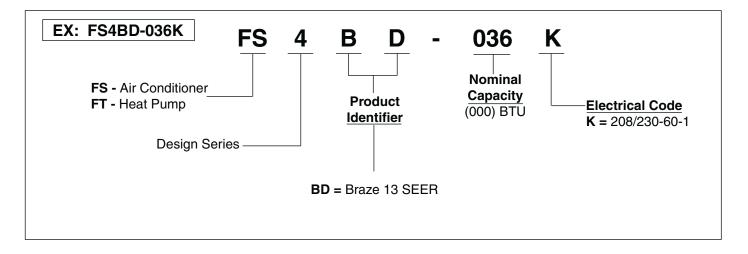
#### Warranty

- This product offers a 10-year all-parts warranty.
- This product offers a 10 year Quality Pledge to replace the entire unit, if the unit's major component (heat exchanger or compressor) fails within the first 10 years of operation, to the original owner. All split system products must be installed with a matched indoor air handler or indoor coil to qualify.
- Consumer product registration required for both 10 year All Parts Warranty and Quality Pledge within a limited period of time after the installation. See current warranty document or visit our consumer web site listed on the back of this document for warranty details.
- R-410A Refrigerant Earth friendly non-ozone depleting refrigerant.
- Designed using galvanized steel with a polyester urethane coat finish. The 950 hour salt spray finish resists corrosion 50% better than comparable units.
- Copper Tube / Aluminum Fin Coils Both indoor and outdoor coils are designed to optimize heat transfer, minimize size and cost, and increase durability and reliability.
- Permanently Lubricated Motor A heavy duty PSC motor for long lasting reliability and quiet operation. Requires no maintenance and is completely protected from rain and snow.



- Full Port Service Valves Full port brass ball valves provide low pressure drop and ease of service. The valves are actuated by 1/4 turn full open to full close.
- Louvered Condenser Guard Durable metal guard protects the coil from yard hazards and extreme weather.
- Removable Top Grille Assembly Allows ease of service from the top without disconnecting fan motor leads.
- High Pressure Switch Protects against abnormally high system pressures. Auto-reset feature prevents nuisance service visits.
- Liquid Line Filter Drier Included with unit, field installed.
- One Piece Top/Orifice Designed for maximum airflow and quiet operation.
- Easy Compressor and Control Access Designed to make servicing easier for the contractor, access panels are provided to all controls and the compressor from the side of the unit.

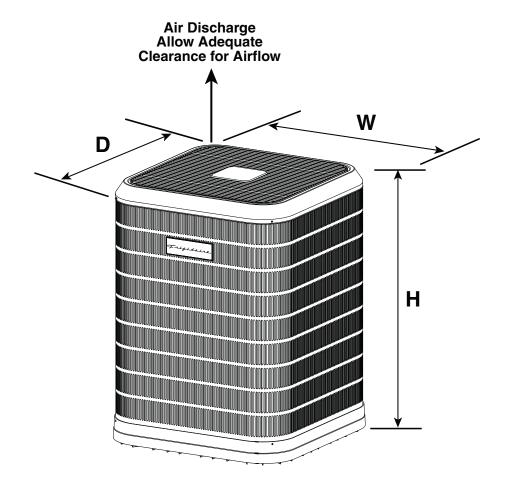
### **MODEL IDENTIFICATION CODES**



### **DIMENSIONS**

### AIR CONDITIONER OUTDOOR SECTION

FS4BD	018K	024K	030K	036K	042K	048K	060K
Н	36 1/4	33	37	41	41	45	45
W	23 1/4	31 1/4	31 1/4	31 1/4	31 1/4	31 1/4	31 1/4
D	23 1/4	31 1/4	31 1/4	31 1/4	31 1/4	31 1/4	31 1/4



# PHYSICAL AND ELECTRICAL SPECIFICATIONS / OUTDOOR UNITS 13 SEER — High Efficiency — Single Phase

Model Number FS4BD-		018K	024K	030K	036K	042K	048K	060K	
Volts-Cycles-Phase (1) Electrical Total Amps		-Phase <i>(1)</i>	208/230-60-1	208/230-60-1	208/230-60-1	208/230-60-1	208/230-60-1	208/230-60-1	208/230-60-1
			9.3	14.44	15.08	17.64	19.32	23.16	27.64
Data	Delay Fuse N	Лах. <i>(2)</i>	20	30	30	35	40	45	50
	Min. Circuit A	Ampacity	11.54	17.8	18.6	21.8	23.8	28.6	34.2
		Area	13.2	17.5	20.3	22.8	22.8	25.4	25.4
	Coil	Rows-FPI	1 - 22	1 - 22	1 - 22	1 - 22	1 - 22	1 - 22	2 - 16
		Tube Dia	3/8" O.D.	3/8" O.D.	3/8" O.D.	3/8" O.D.	3/8" O.D.	3/8" O.D.	3/8" O.D.
		Туре	PSC	PSC	PSC	PSC	PSC	PSC	PSC
Condenser	Fan Motor	Amps	0.34	1	1	1	1.4	1.4	1.4
Data		Watts-HP	0.25	0.25	0.25	0.25	0.25	0.25	0.25
	Can Dlade	Dia-# Blades	18" - 3	24" - 2	24" - 2	24" - 2	24" - 2	24" - 2	24" - 2
	Fan Blade	SCFM	2600	3000	3200	3300	3600	3800	3800
	Compressor	RLA	10	15	15.7	18.6	20	24.3	29.3
	Data	LRA	48	58.3	73	77	112	117	134
Refrigerant su	ction line	0-24 ft.	3/4"	3/4"	3/4"	3/4"	7/8"	7/8"	7/8"
O.D.(all length	of liquid line	25-39 ft.	3/4"	3/4"	3/4"	7/8" <i>(3)</i>	7/8"	7/8"	1-1/8" <i>(4)</i>
are 3/8" O.D.)		40-75 ft.	3/4"	3/4"	3/4"	7/8" <i>(3)</i>	7/8"	7/8"	1-1/8" <i>(4)</i>
Refrigerant charge (R-410A) in ounces									
for outdoor unit, indoor unit and 15'									
lineset.		83	96	117	125	144	149	248	
Weight Net		157	166	171	176	176	181	223	
Approximate (	lbs.)	Ship	165	175	180	185	185	190	235

- (1) Operating Voltage Range: 187v min. 253v max.
- (2) HACR Type Circuit Breakers may be used.
- (3) Requires 7/8" to 3/4" reducer from line to unit.
- (4) Requires 7/8" to 1-1/8" reducer from line to unit.

### **ACCESSORIES - Condensing Unit**

#### Start Assist Kit - 912933

Provides additional starting torque for the compressor motor when operating with low line voltage or high operating temperatures.

	COPPER WIRE SIZE — AWG (1% Voltage Drop)								
Suppl	y Wire	Supply Circuit							
200	150	50	Ampacity						
6	8	10	14	15					
4	6	8	12	20					
4	6	8	10	25					
4	4	6	10	30					
3	4	6	8	35					
3	4	6	8	40					
2	3	4	6	45					
2	3	4	6	50					

Wire Size based on N.E.C. for 60° type copper conductors.

### **SYSTEM COOLING CAPACITIES**

### 13 SEER — High Efficiency — Single Phase

Outdoor Unit						Required
Model Number FS4BD-	Indoor Unit	BTUH	SEER	EER	SCFM	Orifice (1)
018K	C5B(A,H)-024(U,C)-A	18000	13	11.6	550	0.049
024K	C5B(A,H)-024(U,C)-(A,B)	24000	13	12.3	800	0.055
030K	C5B(A,H)-030(U,C)-(A,B)	30000	13	12.3	950	0.062
036K	C5B(A,H)-036(U,C)-B	34400	13	12.3	1100	0.069
042K	C5B(A,H)-042(U,C)-B	41600	13	12.1	1300	0.073
048K	C5B(A,H)-048(U,C)-(B,C)	48000	13	12.1	1400	0.082
060K	C5B(A,H)-060(U,C)-C	60000	13	11.5	1700	0.087

Outdoor Unit						Required
Model Number FS4BD-	Indoor Unit	BTUH	SEER	EER	SCFM	Orifice (1)
018K	B5B(M,V)-024(A,K)-A	18000	13	11.6	550	0.049
024K	B5B(M,V)-024(A,K)-A	24000	13	12.3	800	0.055
024K	B5B(M,V)-024(A,K)-B	24000	13	12.3	800	0.055
030K	B5B(M,V)-030K-A	30000	13	12.3	950	0.062
030K	B5B(M,V)-030K-B	30000	13	12.3	950	0.062
036K	B5B(M,V)-036(A,K)-B	34400	13	12.3	1100	0.069
042K	B5B(M,V)-042K-B	41000	13	12.1	1300	0.073
048K	B5B(M,V)-048(A,K)-C	48000	13	12.1	1400	0.082
060K	B5B(M,V)-060K-C	60000	13	11.5	1700	0.087

<sup>&</sup>lt;sup>1</sup>Orifice supplied with outdoor unit.

See current ARI Directory for certified combinations and ratings. All ratings are with time delay relay.

### 14 SEER — High Efficiency — Single Phase

Outdoor Unit Model Number FS4BD-	Indoor Unit	втин	SEER	EER	SCFM	Required Orifice (1)
018K	C5B(A,H)-024(C,U)-B+VSB-B	18400	14	12.8	550	0.049
024K	C5B(A,H)-024(C,U)-B+VSB-B	24400	14	13.8	800	0.055
030K	C5B(A,H)-030(C,U)-B+VSB-B	30400	14	13.6	950	0.062
036K	C5B(A,H)-036(C,U)-B+VSB-B	35000	14	13.4	1100	0.069
042K	C5B(A,H)-048(C,U)-C+VSB-C	42500	14	13.4	1300	0.073
048K	C5B(A,H)-048(C,U)-C+VSB-C	48500	14	13.1	1400	0.082
060K	C5B(A,H)-060(C,U)-C+VSB-C	60500	14	12.1	1700	0.087

Outdoor Unit						Required
Model Number FS4BD-	Indoor Unit	BTUH	SEER	EER	SCFM	Orifice (1)
018K	B5VM-024K-B	18400	14	12.8	550	0.049
024K	B5VM-024K-B	24400	14	13.8	800	0.055
030K	B5VM-030K-B	30400	14	13.6	950	0.062
036K	B5VM-036K-B	35000	14	13.4	1100	0.069
042K	B5VM-048K-C	42500	14	13.4	1300	0.073
048K	B5VM-048K-C	48500	14	13.1	1400	0.082
060K	B5VM-060K-C	60500	14	12.1	1700	0.087

<sup>&</sup>lt;sup>1</sup>Orifice supplied with outdoor unit.

See current ARI Directory for certified combinations and ratings. All ratings are with time delay relay.







