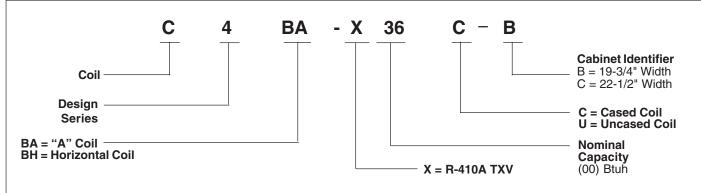
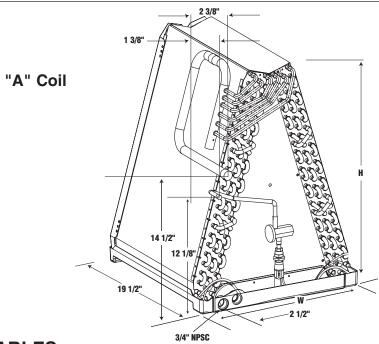
# TECHNICAL SPECIFICATIONS

#### C4 Residential R-410A Indoor Coils with TXV

## **MODEL IDENTIFICATION CODE**





### **COIL DATA TABLES**

OOL DAIA IADEEO							
Model C4BA and C4	4BH	X24-B	X36-B	X48-C	X60-C		
Face Area (ft ^2)		4.18	5.58	6.42	6.42		
Rows		3	3	3	3		
Fins per inch		12	12	12	12		
Refrigerant Flow Control		TXV	TXV	TXV	TXV		
Nominal Airflow (cfm)		800	1200	1500	1800		
Pressure drop at nominal		0.12	0.21	0.30	0.30		
airflow (in w.c.)							
Dimensions:	W(width)	18 1/8	18 1/8	21 1/16	21 1/16		
Inches	H (height)	19	25	28 3/4	28 3/4		
Connections:	Liquid Line	3/8	3/8	3/8	3/8		
Inches	Suction Line	3/4	7/8	7/8	7/8		
Horizontal Kit		919318	919319	919320	919320		

## **COIL DATA TABLES (continued)**

#### **C4 Series Cased Coil Dimensions**

Cabinet Identifier		Overall		Top Opening	Bottom Opening	Horizontal Drain Pan Extension
		w	Н	Α	В	С
В	X24	19 3/4	26	18 3/8	10 5/8	N/A
В	X36	19 3/4	26	18 3/8	10 5/8	3 1/2
С	X48	22 1/2	29	21 1/8	13 5/8	4 1/2
С	X60	22 1/2	29	21 1/8	13 5/8	4 1/2

See Figure 1.

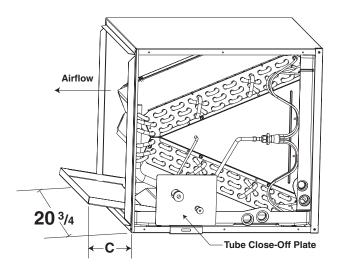


Figure 2. C4BH Horizontal Left Configuration with Drain Pan Extension.

#### **Drain Pan—Bottom View**

Dimension	"B" Cabinet 24, 36	"C" Cabinet 48, 60
W	18 1/8	21 1/16
В	10 5/8	13 5/8

See Figure 4.

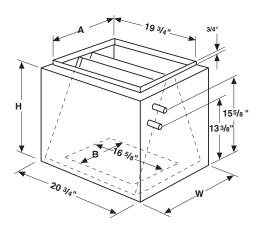


Figure 1. C4BA Cased Coil

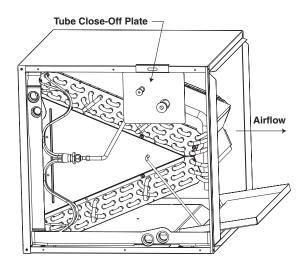


Figure 3. C4BH Horizontal Right Configuration with Drain Pan Extension.

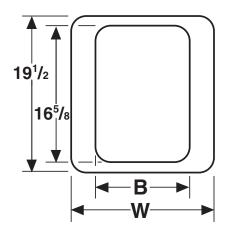


Figure 4. Drain Pan Dimensions







