O4 Series Oil Furnaces

Low boy High boy Downflow/Horizontal

The O4 Series Oil Furnace combines time proven design in the Classic Low Boy, High Boy, and Downflow configurations. The Downflow models can be configured for horizontal applications. The units are multi-fired for a wide range of outputs (.50 to 2.0 G.P.H. depending on model). Classic design, versatility and reliability are important attributes that oil heat professionals have come to rely upon.



Downflow/Horizontal shown with optional front vestibule

WARRANTY

- This product offers a 10-year All-Parts Warranty.
- This product offers a 10 year Quality Pledge to replace the entire unit, if the unit's major component (heat exchanger or compressor) fails within the first 10 years of operation, to the original owner. All split system products must be installed with a matched indoor air handler or indoor coil to qualify.
- Consumer product registration required for both 10 year All Parts Warranty and Quality Pledge within a limited period of time after the installation. See current warranty document or visit our consumer web site for warranty details.
- Also when registered, this product is upgraded to a limited lifetime heat exchanger warranty.

FEATURES and BENEFITS

- Cabinet Construction: 22 gauge steel cabinet ensures strength and quiet operation.
- Finish: Thermosetting powder coat for greater durability.
- Firing Rates: Multi-firing rates for a wide range of applications.
- Burner: Equipped with industry leading Beckett burner which includes cleancut pump, PSC motor, and solid state controls. Factory pre-wired, pre-assembled and tested. Ready to connect to fuel supply line.
- Barometric Draft Control: Included with all models.
- Heat Exchanger: Proven heat exchanger design featuring 100% welded construction for maximum performance. Large, accessible heat exchanger clean-out ports.
- Radiator: "Wrap-around" type for maximum heat transfer.
- Blower: Direct drive type. Permanently lubricated, resilient mounted.
- Blower Motor: Designed for heavy-duty, continuous operation. Thermally protected. Four-speed is standard. O4LD-231A uses a belt drive blower with single speed motor. A pulley change is required to change speeds.
- Blower Assembly: Entire unit with motor can be easily removed for servicing.
- Filters Included in all Models: Filter and rack built in on O4LD models. Filter and rack packaged with O4HD and O4MD models.
- Insulation: Spun glass and aluminum foil for "hand cool" cabinet.
- Access Door: Easily removed for access to burner and controls. Completely enclosed controls and burner in most units.
- Air Conditioning: Pre-wired fan center relay is standard on all direct drive models except O4LD-231A.
- Coil Transitions: Adapts furnace outlet to accept C6 cased coils.

B Cabinet: sku 559528 C Cabinet: sku 559529 D Cabinet: sku 559530

Note: All oil fired furnaces manufactured after May 1, 2005 **for sale in Canada** require additional safety devices that will shut down the Oil Burner if the Flue Vent becomes blocked. (See Replacement Parts List for Part Numbers).

Low Boy Front & Rear Flue Outlet

O4LD-091A-12-RA (Compact)

O4LD-140A-16-(F-R)

O4LD-168A-16-(F-R)

O4LD-231A-20-R

Caution - All oil furnaces require proper set-up and installation by a certified oil heat technician.

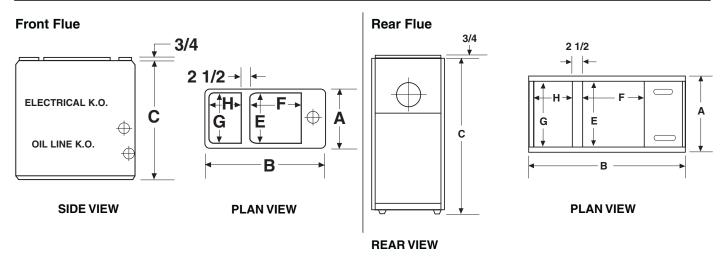
SYSTEM SPECIFICATIONS:

Model				Flow			
Number	Output		Blower Performance	Rate	Angle	Filter	Ship
O4LD-	втин	AFUE	CFM @ 0.5" w.c.	G.P.H.	of Spray	Size	Wt.
	60,000	85.0		0.50	80° A		
	75,000(1)	83.0		0.65	80° A		
091A-12-RA	82,000	82.0	702, 1063, 1383, 1462	0.75	80° A	20 x 20	240
	90,000	84.5/85.0		0.75	80° A		
	101,000	83.0/83.0		0.85	80° A		
140A-16-(F,R)	117,000(1)	83.0/85.0	665, 1065, 1445, 1585	1.00	80° A	20 x 25	290
	130,000	82.0/82.0		1.10	70° A		
168A-16-(F,R)	143,000(1)	83.0/83.5	665, 1065, 1445, 1585	1.20	60° A	20 x 25	290
	188,000(1)	78.0	2034-2164 (With Furnished	1.65	70° B		
231A-20-R	224,000	78.0	Belt Drive Pulleys)	2.00	70° B	20 x 25	540

(1) Factory Setting

DIMENSIONS:

	Cabinet Size			Supply F	Plenum	Return	5	
Model Number O4LD-	Width A	Depth B	Height C	Width E	Depth F	Width G	Depth H	Diameter of Flue Pipe
091A-12-RA	22	51 1/2	32-3/4	20 1/2	18 5/8	20 1/2	18 5/8	5
140A-16-(F,R)	22	51 1/2	41	20 1/2	18 5/8	20 1/2	18 5/8	6
168A-16-(F,R)	22	51 1/2	41	20 1/2	18 5/8	20 1/2	18 5/8	6
231A-20-R	26	49	56	24	22	24	22	7



High Boy

O4HD-091A-12-FB O4HD-140A-14-FB

Caution - All oil furnaces require proper set-up and installation by a certified oil heat technician.

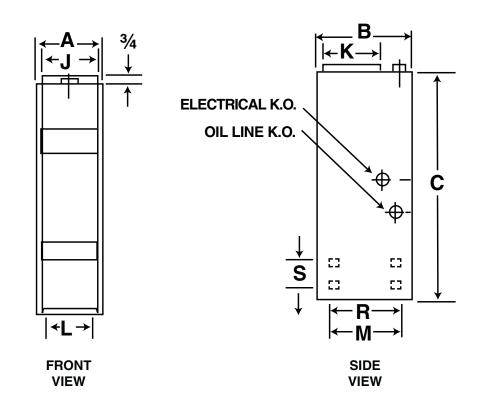
SYSTEM SPECIFICATIONS:

Model Number O4HD-	Output BTUH	AFUE	Blower Performance CFM @ 0.5" w.c.	Flow Rate G.P.H.	Angle of Spray	Filter Size	Ship Wt.
	59,000	84.0		0.50	80° A		
	75,000(1)	83.0		0.65	80° A		
091A-12-FB	86,100	82.0	672, 1037, 1369, 1476	0.75	80° A	16 x 25	250
	87,000	83.0		0.75	60° W		
	99,000	83.0		0.85	60° W		
140A-14-FB	116,000(1)	83.0	696, 1084, 1366, 1440	1.00	60° W	16 x 25	270

⁽¹⁾ Factory setting

DIMENSIONS:

Model	(Cabinet Size	е	Supply	Plenum	Bottom	Return	Side Return Air K.O.		Diameter
Number O4HD-	Width A	Depth B	Height C	Width J	Depth K	Width L	Depth M	Width R	Depth S	of Flue Pipe
091A-12-FB	22	31	49 5/8	20 1/2	20	14	22	22	14	5
140A-14-FB	22	31	58	20 1/2	20	14	22	22	14	6



Downflow/Horizontal

O4MD-091A-12-FA O4MD-140A-16-FA

SYSTEM SPECIFICATIONS:

Caution - All oil furnaces require proper set-up and installation by a certified oil heat technician.

Model Number O4MD-	Output BTUH	AFUE	Blower Performance CFM @ 0.5" w.c.	Flow RateG.P.H.	Nozzle Type	Filter Size	Ship Wt.
091A-12-FA	58,000	83.0		0.50	80° A		
Optional Vestibule	75,000(1)	83.0	763, 1063, 1220, 1291	0.65	80° A	20 x 20	263
Kit Available	85,600	81.5		0.75	80° A		
	85,500	84.0		0.75	80° A		
140A-16-FA No Vestibule Kit Available	96,000	83.0	1365, 1466, 1544, 1659	0.85	80° A	20 x 20	320
	112,000(1)	82.0		1.00	60° A		320
	123,000(2)	82.0		1.10	70° A		

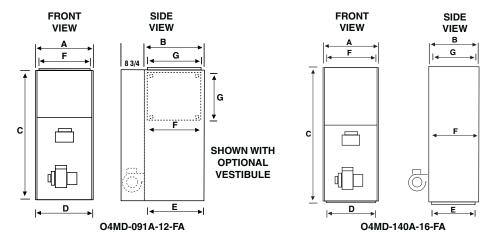
DIMENSIONS:

Model		Cabinet Size		Supply F	Supply Plenum Return Plenum		Return Plenum		turn Plenum Diamet	
Number O4MD-	Width A	Depth B	Height C	Width D	Depth E	Width F	Depth G	of Flue Pipe		
091A-12-FA	22	22-1/8 (3)	55 1/4	19	19	18	18	5		
140A-16-FA	22-1/4	22-1/4	62	20 1/2	20 1/2	18	18	6		

- (1) Factory setting
- (2) Conversion kit for 123,000 Btuh output use #546012
- (3) Front Vestibule add 8 3/4"

ACCESSORIES:

O4MD-091 non-combustible floor base Part # 546011
O4MD-140 non-combustible floor base Part # 546010
O4MD-091 Front Vestibule Kit Part # 546014A
(for sku 544106A)





GENERAL TERMS OF LIMITED WARRANTY

Nortek Global HVAC LLC will furnish a replacement for any part of this product which fails in normal use and service within the terms and conditions of the warranty.

For complete details of the Limited Warranty, including applicable terms and conditions, see your local installer or contact the Nortek Global HVAC LLC warranty department for a copy.

Before purchasing this appliance, read important energy cost and efficiency information available from your retailer. Specifications and illustrations subject to change without notice and without incurring obligations. Printed in U.S.A (0Î /2015)