


# TECHNICAL SPECIFICATIONS



High Efficiency / 95+ AFUE Direct Vent or Non Direct Vent Condensing Furnace

- M1200 12 YEAR ALL PARTS LIMITED WARRANTY
- M1200 WITH UPGRADED WARRANTY PACKAGE – 12 YEAR ALL PARTS & LABOR LIMITED WARRANTY
- Both the standard and upgraded limited warranty packages offer a 12 Year Dependability Promise to replace the entire unit, if the unit's major component (heat exchanger or compressor) fails within the first 12 years of operation, to the original owner. All split system products must be installed with a matched indoor air handler or indoor coil to qualify.
- Product registration (by consumer or dealer) required for 12-year Warranty and Dependability Promise within a limited period of time after the installation. See current warranty document for details. This can be viewed at www.maytaghvac.com or ask your sales representative.
- Dealer is responsible for registration of labor portion of warranty.
- This furnace features a limited lifetime heat exchanger warranty.



The high efficiency 2-Stage gas furnace may be installed free standing in a utility room, basement, or enclosed in an alcove or closet. With kit, the upflow model converts easily to horizontal application. The extended flush jacket provides a pleasing "appliance appearance." Design certified by the CSA International (Canadian Standards Association).

#### **Features and Benefits**

- 100% fired and tested All units and each component (both mechanical and electrical) are tested on the manufacturing line.
- Best packaging in the industry Unique design assures product will arrive to the homeowner dent free.
- Clean and quiet operation Due to the unique design of in-shot burners, location of inducer and use of insulation.
- Fixed 30 second blower delay at burner start-up assures a warm duct temperature at furnace start-up. Adjustable blower off settings (60, 120, 160 and 180 seconds).
- Fixed 30-second post purge increases life of heat exchanger.
- SmartStart<sup>TM</sup> Control Board Provides extended life to ignitors in furnaces using hot surface ignition technology. Programmed to learn the heat-up characteristics of the ignitor, then adapt the ignition time to the characteristics of the furnace so the ignitor is energized appropriately.
- Dependable, hot surface ignitor Innovative application of an appliance type ignitor with a 20-year history of reliability, assures no call-backs because of handling.
- Color coded wire harness Designed to fit the components, all with quick-connect fittings for ease of service and replacement.
- Tubular primary heat exchanger Heavy gauge aluminized steel heat exchanger assures a long life.
- Stainless steel secondary heat exchanger assures a long life.
- Approved for direct vent furnace, category IV venting system May be vertically or horizontally vented using either a one-pipe or two-pipe system for maximum flexibility in installation.
- Fully insulated blower cabinet for quiet operation.
- Variable speed blower Maximizes air conditioner efficiencies.
- LP convertible Simple burner orifice and regulator spring change for ease of convertibility.
- Factory installed drain system for reliable performance.
- Diagnostic light flashes identify limit failure, pressure switch failure and improper ground and polarization — for easy troubleshooting.
- Incorporates integrated control board with connections for electronic air cleaner and humidifier.
- Two piece door design enhances furnace appearance and uses screw fasteners for great fit and accessibility.
- 3 amp fuse protection against low voltage shorts; protects transformer and control board.
- Low voltage terminal board for easy field wiring.

### **High Efficiency Upflow 95+ Gas Furnace**

### Roll-out switch.

#### Aluminized steel in-shot

burners, hot surface ignitor and redundant gas valve provide safe, reliable ignition and efficient combustion.

**Remote flame sensor** for proof of carry-over.

Supply air limit.

Two Stage Gas Valve.

**Vent switch** protects against blocked flue.

### Add-on integrated control

makes operation of two stage heating and cooling. It has built-in staging timer.

### SmartStart™ integrated

control monitors the burner flame and limit circuit continuously. Blower timing has adjustable OFF settings. Provides humidifier and electronic air cleaner connections.

Front door screw fasteners

ensure tight fit.

#### Induced draft blower

provides quite and reliable operation.

**Fully Insulated** blower compartment.

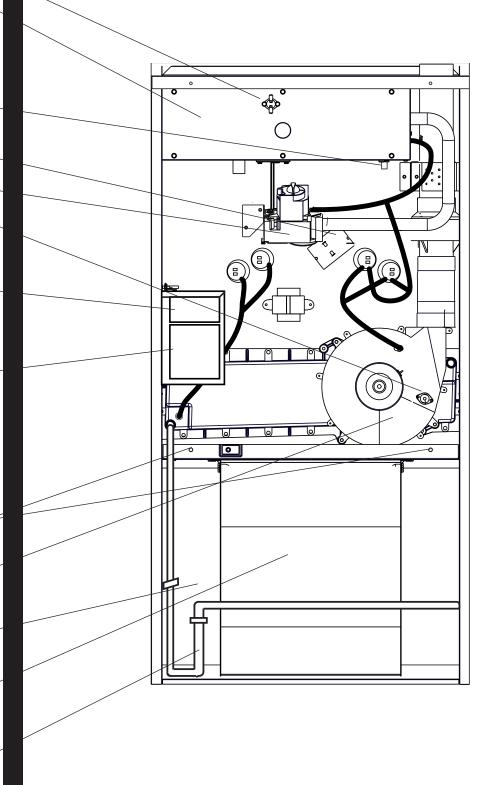
Variable speed motor/blower

provides quiet airflow, reliable operation, and is installed on a slide out track.

**Factory installed drain** for reliable performance.

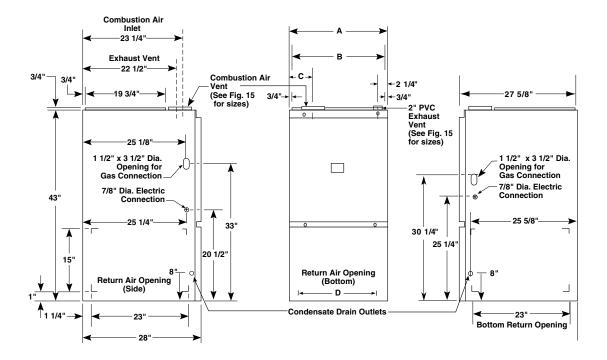
Counterflow heat exchanger

orientation and aluminized steel tubular design, means improved efficiency and durability. (Not Shown)



# **Upflow/Horizontal Furnace**

Model Number	High Fire Furnace	Low Fire Furnace	Temperature Rise Range, °F			Shipping Weight			
PGF1TE	Btuh	Input	1st Stage	2nd Stage	Α	В	С	D	(lbs)
060	60,000	42,000	35-65	35-65	19 3/4	18 1/4	7 7/8	17 1/4	195
080	80,000	56,000	30-60	30-60	19 3/4	18 1/4	7 7/8	17 1/4	195
100	100,000	70,000	40-70	40-70	19 3/4	18 1/4	7 7/8	17 1/4	200
120	120,000	84,000	45-75	45-75	22 1/2	21	9 1/4	20	220



\_ 4

# STANDARD EQUIPMENT

Direct vent; draft inducer; pressure switch; redundant main gas control; hot-surface ignition; timed ON/OFF blower controls (TDR); 60VA transformer for air conditioner application; limit controls; direct drive motor; all models can be converted to use L.P. (propane) gas. Factory approved kits only must be used and are available as an optional accessory from your Maytag distributor.

# **SPECIFICATIONS**

MODEL NUMBER *TE	060(C,N)-IQ	080(C,N)-IQ	100(C,N)-IQ	120(C,N)-IQ
High Fire Rated Input(Btu/h) (a)	60,000	80,000	100,000	120,000
High Fire Heating Capacity(Btu/h)	57,000	76,000	95,000	114,000
Low Fire Rated Input(Btu/h) (a)	42,000	56,000	70,000	84,000
Low Fire Heating Capacity(Btu/h)	40,000	53,000	67,000	72,000
AFUE	95.5	95.1	95.1	95.1
Maximum Heating Ext. St. Press.(in WC)	0.5	0.5	0.5	0.5
Blower Wheel D x W	11 x 10	11 x 10	11 x 10	11 x 10
Motor H.PType	3/4 - IQ Drive			
Motor FLA	8.1	8.1	8.1	8.1
High Fire Temperature Rise Range(F)	35-65	30-60	40-70	45-75
Low Fire Temperature Rise Range(F)	30-60	30-60	40-75	45-75

<sup>()</sup> Can be C or N

Note: All models are 115V, 60 Hz. Gas Connections are 1/2" N.P.T. AFUE = Annual Fuel Utilization Efficiency. (a) Ratings to 2,000 feet. Over 2,000 feet, reduce 4% for each 1,000 ft. above sea level.

### **VENTING**

All models are approved for vertical non direct (1 pipe) and direct (2 pipe) venting applications. See Vent Table below for specified sizes and allowable lengths.

APPLICATION	SINGLE PIPE with 1 long ra	DIRECT VENT, DUAL PIPE LENGTH (ft.) with 1 long radius elbow on each pipe**						
PVC,CPVC or ABS	Outlet	Outlet	Inlet/Outlet		Inlet/Outlet		Inlet/Outlet	
SCH. 40 Pipe Size	2"	3"	2"	2"	3"	2"	3"	3"
Models								
*TE	65	200	30	30	40	40	110	110
060								
Models								
*TE	45	200	30	30	40	40	110	110
080								
Models								
*TE	40	200	25	25	40	40	110	110
100								
Models								
*TE	40	200	20	20	40	40	110	110
120								

- \* NOTE:
- 1. Subtract 2.5 ft. for each additional 2" elbow and 3.5 ft. for each additional 3" elbow.
- 2. Two 45 degree elbows are equivalent to one 90 degree elbow.
- 3. One short radius elbow is equivalent to two long radius elbows.
- 4. Do not include termination elbows in calculation of vent length.
- This table is applicable for elevations from sea level to 2000 ft.
  For higher elevations decrease vent pipe lengths by 8% per 1000 ft. of altitude.
- 6. Only the listed pipe materials are approved for use with these Condensing Furnaces.

# **ACCESSORIES**

Kit		Order Number
U.S. LP Conversion Kit (0 to 10,000 ft.)		904404
Canadian LP Gas Conversion Kit (0 to 4,500 ft.)	904405	
Side Return Filter Kit	541036	
Bottom Return	B Cabinet	903089
Horizontal Installation	C Cabinet	903090
Internal Side Return Filter Wire	903152	
Horizontal Installation Kit	903568	
Add-on control Replacement Kit	904580	
High Altitude Pressure Switch Kit (5,000 ft. to 10,000 ft. above sea level)		903852

## **ELECTRICAL DATA**

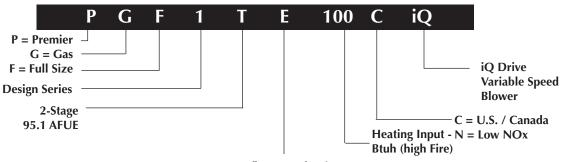
Furnace Input (Btuh)	Cabinet Width (in.)	Nominal Electrical Supply	Maximum Operating Voltage	Minimum Operating Voltage	Maximum Furnace Amperes	Minimum Wire Gauge	Maximum Fuse or Circuit Breaker Amps*
60,000	19.75	115-60-1	127	103	12	14	15
80,000	19.75	115-60-1	127	103	12	14	15
100,000	19.75	115-60-1	127	103	12	14	15
120,000	22.50	115-60-1	127	103	12	14	15

<sup>\*</sup> Time-delay fuses or HACR-type circuit breakers are required.

### **VENT KITS**

Kit Description	Order Number			
2" Concentric Vent Kit	904177			
3" Concentric Vent Kit	904176			
Neutralizer Kit (all models)	902377			
Side Wall Vent Kit - 3"	904347			
Side Wall Vent Kit - 2"	904617			

# **IDENTIFICATION CODE**



E = Upflow, Condensing















Before purchasing this appliance, read important energy cost and efficiency information available from your retailer. Specifications and illustrations subject to change without notice and without incurring obligations.

Maytag is a registered trademark of the Maytag Corporation and is used under license to NORDYNE Inc.