# TECHNICAL SPECIFICATIONS




# DT4BE Series R-410A High Efficiency Heat Pump 14 SEER Residential System 1.5 – 5 Ton Capacity

The DT4BE Series now offers the choice of a heat pump that uses a more efficient and environmentally friendly refrigerant designated R-410A. The DT4BE Series of heat pumps offers exceptional performance. The unit, when combined with our engineered coils or air handlers, offers a full line of quality, split system cooling and heating equipment. The DT4BE is rated at 14 SEER and 8.5 HSPF when matched with our air handlers. When matched with our variable speed air handler, or our variable speed blower kits, the DT4BE is rated up to 15 SEER and 8.5+ HSPF. Units are ideally sized for slab or rooftop mounting in single, multifamily, and light commercial applications.

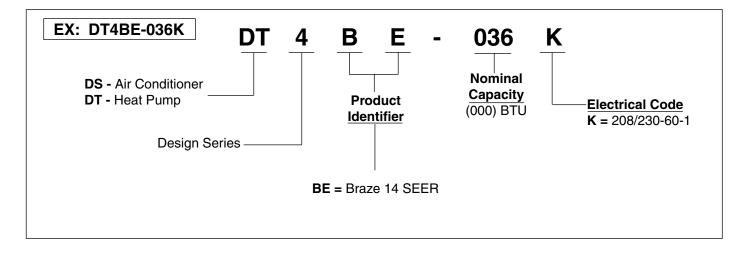


- Warranty
  - This product offers a 10-year all-parts warranty.
  - This product offers a 1 Year Quality Pledge to replace the unit if the compressor fails in the first year of operation, to the original owner. All split system products must be installed with a matched indoor air handler or indoor coil.
  - Consumer product registration required for 10 year All Parts Warranty and Quality Pledge within a limited period of time after the installation. See current warranty document or visit our consumer web site listed on the back of this document for warranty details.
- R-410A Refrigerant Earth friendly non-ozone depleting refrigerant.
- Designed using galvanized steel with a polyester urethane coat finish. The 950 hour salt spray finish resists corrosion 50% better than comparable units.
- Copper Tube / Aluminum Fin Coils Both indoor and outdoor coils are designed to optimize heat transfer, minimize size and cost, and increase durability and reliability.
- Permanently Lubricated Motor A heavy duty PSC motor for long lasting reliability and quiet operation. Requires no maintenance and is completely protected from rain and snow.
- Full Port Suction Valve Full port brass ball valve provides low pressure drop and ease of service. The valve is actuated by 1/4 turn full open to full close.



- Louvered Condenser Guard Durable metal guard protects the coil from yard hazards and extreme weather.
- RemovableTop Grille Assembly Allows ease of service from the top without disconnecting fan motor leads.
- High Pressure Switch Protects against abnormally high system pressures. Auto-reset feature prevents nuisance service visits.
- Liquid Line Filter Drier Included with unit, field installed.
- One Piece Top/Orifice Designed for maximum airflow and quiet operation.
- Five Minute Restart Time Delay When the unit shuts down, a five minute delay keeps the unit from restarting, eliminating the highest cause for compressor failure.
- Suction Accumulator Protection from liquid flood back and future compressor failures.
- Hot Gas Muffler Reduces compressor noise and vibration.
- 2-1/2" Pedestal Base The sturdy base keeps the bottom of the coil out of harms way. Secondly, the base has weep holes along the edge to allow the water from rain to flow away from the unit.
- Easy Compressor and Control Access Designed to make servicing easier for the contractor, access panels are provided to all controls and the compressor from the side of the unit.

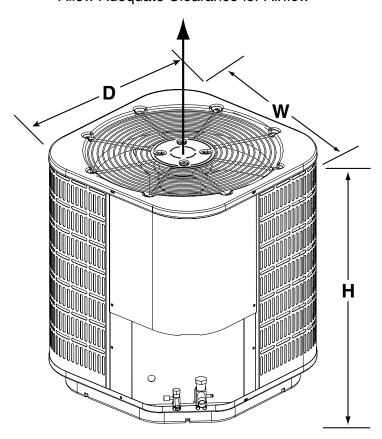
# **MODEL IDENTIFICATION CODES**



# DIMENSIONS OUTDOOR SECTION

DT4BE	018K	024K	030K	036K	042K	048K	060K
Н	42 1/2	42 1/2	42 1/2	42 1/2	42 1/2	42 1/2	42 1/2
W	30 1/2	30 1/2	30 1/2	30 1/2	30 1/2	30 1/2	30 1/2
D	30 1/2	30 1/2	30 1/2	30 1/2	30 1/2	30 1/2	30 1/2

Air Discharge
Allow Adequate Clearance for Airflow



# PHYSICAL AND ELECTRICAL SPECIFICATIONS / OUTDOOR UNITS 14 SEER — High Efficiency — Single Phase

Model Number DT4BE			018K	024K	030K	036K	042K	048K	060K
Electrical Data	Volts-Cycles-Phase	(1)	208/230-60-1	208/230-60-1	208/230-60-1	208/230-60-1	208/230-60-1	208/230-60-1	208/230-60-1
	Total Amps		11.86	16.34	15.7	16.98	20.82	21.24	27.64
	Delay Fuse Max. (2	)	20	30	30	30	40	45	60
	Volts-Cycles-Phase (1)         208/230-60-1         208/230-1         20.25         20.25         20.25         20.25         20.25         20.25         20.25         20.29 <t< td=""><td>20.5</td><td>25.3</td><td>26.2</td><td>34.2</td></t<>	20.5	25.3	26.2	34.2				
		Area ft^2	25.4	25.4	25.4	25.4	25.4	25.4	25.4
	Coil	Rows-FPI	1-20	1-20	1-20	1-20	1-20	2-16	2-16
		Tube Dia	3/8" O.D.						
		Туре	BLDC	BLDC	BLDC	BLDC	BLDC	PSC	PSC
Od	Fan Motor	Amps	2.9	2.9	2.9	2.9	2.9	1.4	1.4
Condenser Data		Watts-HP	1/3	1/3	1/3	1/3	1/3	1/4	1/4
	Fan Blade	Dia-# Blades	24"-2	24"-2	24"-2	24"-2	24"-2	24"-2	24"-2
		SCFM	2800	2800	2800	3400	4000	4000	4000
	Compressor Data	RLA	8.96	13.44	12.8	14.08	17.92	19.84	26.24
		LRA	48	58.3	64	77	112	109	134
		0-24 ft.	3/4"	3/4"	3/4"	7/8"	7/8"	7/8"	7/8"
Refrigerant suction line O. line are 3/8" O.D.)	.D.(all length of liquid	25-39 ft.	3/4"	3/4"	3/4"	7/8"	7/8"	1 1/8" (3)	1 1/8" (3)
ilile ale 3/6 O.D.)		40-75 ft.	3/4"	3/4"	3/4"	7/8"	7/8"	1 1/8" (3)	1 1/8" (3)
Refrigerant charge (R-410	(A) in ounces for outd	oor unit, indoor							
unit and 15' line set.			166	166	168	174	256	246	230
		Net	179	180	180	182	279	280	290
Weight Approximate (lbs.)		Ship	188	189	189	191	294	295	305

<sup>(1)</sup> Operating Voltage Range: 187V min.- 253V max.

# **ACCESSORIES - Condensing Unit**

#### Start Assist Kit - 912933

Provides additional starting torque for the compressor motor when operating with low line voltage or high operating temperatures.

#### **Snow Stand**

Plastic-coated, molded wire stand which elevates units 7-1/4" above ground level.

913145 - (024 through 048) Shipped six (6) per box.

#### Outdoor Thermostat - 913235

Two-stage logic provides ability to lock out electric strips down to balance point and bring on in stages.

Time Delay Relay Kit (TDR) - 911758

COPPER WIRE SIZE — AWG (1% Voltage Drop)									
Supp	ly Wire	Supply Circuit							
200	150	Ampacity							
6	8	10	14	15					
4	6	8	12	20					
4	6	8	10	25					
4	4	6	10	30					
3	4	6	8	35					
3	4	6	8	40					
2	3	4	6	45					
2	3	4	6	50					

Wire Size based on N.E.C. for  $60^{\circ}$  type copper conductors.

# **SYSTEM COOLING CAPACITIES**

14 SEER — High Efficiency — Single Phase

Outdoor Unit Model Number DT4BE	Indoor Unit Model Number C6B(A,H)	Cooling Capacity Btu/h	SEER	EER	Heating Capacity Btu @ 47°F	HSPF	Nominal SCFM
018K	X24(C,U)-(A,B)+MB6BM	18,000	14	12.9	19,000	8.0	610
024K	X24(C,U)-(A,B)+MB6BM	23,400	14	13.0	24,000	8.2	700
030K	X30(C,U)-(A,B)+MB6BM	29,200	14	13.6	29,200	8.5	885
036K	X36(C,U)-(B,C)+MB6BM	34,600	14	13.0	34,400	8.5	1125
042K	X42(C,U)-(B,C)+MB6BM	42,000	14	13.3	40,500	8.5	1325
048K	X48(C,U)-(C,D)+MB6(E,V)M	47,000	14	12.7	42,500	8.5	1625
060K	X60(C,U)-(C,D)+MB6(E,V)M	57,000	14	12.5	53,500	8.5	1650

<sup>(2)</sup> HACR Type Circuit Breaker may be used.

<sup>(3)</sup> Requires 7/8" to 1-1/8" reducer from line to unit.

### **SYSTEM COOLING CAPACITIES**

# 14 SEER — High Efficiency — Single Phase

Outdoor Unit Model Number DT4BE-	Indoor Unit Model Number C5B(A,H)-	Cooling Capacity Btu/h	SEER	EER	Heating Capacity Btu/h @ 47ºF	HSPF	Nominal SCFM
018K	X25(C,U)-(A,B)+TDR	18700	14.0	12.5	19000	8.5	700
024K	X25(C,U)-(A,B)+TDR	23200	14.0	12.7	25000	8.5	700
030K	X30(C,U)-(A,B)+TDR	28000	14.0	12.7	29800	8.5	930
036K	X37(C,U)-B+TDR	34400	14.0	12.7	34000	8.5	1180
042K	X42(C,U)-B+TDR	39000	14.0	12.5	39000	8.5	1340
048K	X49(C,U)-C+TDR+VSB-C	45500	14.0	12.6	44000	8.5	1660
060K	X60(C,U)-C+TDR+VSB-C	59000	14.0	12.5	52500	8.5	1660

Outdoor Unit Model Number DT4BE-	Indoor Unit Model Number GB5B(M,V)-	Cooling Capacity Btu/h	SEER	EER	Heating Capacity Btu/h @ 47ºF	HSPF	Nominal SCFM
018K	X25K-(A,B)	18700	14.0	12.5	19000	8.5	700
024K	X25K-(A,B)	23200	14.0	12.7	25000	8.5	700
030K	X30K-(A,B)	28000	14.0	12.7	29800	8.5	930
036K	X37K-B	34400	14.0	12.7	34000	8.5	1180
042K	X42K-B	39000	14.0	12.5	39000	8.5	1340
048K	X60K-C	45500	14.0	12.6	44000	8.5	1660
060K	X60K-C	59000	14.0	12.5	52500	8.5	1660

# 15 SEER — High Efficiency — Single Phase

Outdoor Unit Model Number DT4BE-	Indoor Unit Model Number C5B(A,H)-	Cooling Capacity Btu/h	SEER	EER	Heating Capacity Btu/h @ 47ºF	HSPF	Nominal SCFM
018K	X25(C,U)-(A,B)+VSB-(A,B)	19000	15.0	13.5	18800	8.5	675
024K	X25(C,U)-(A,B)+VSB-(A,B)	23400	15.0	13.5	24600	8.6	675
030K	X30(C,U)-B+VSB-B	28400	15.0	13.5	29400	8.7	960
036K	X37(C,U)-B+VSB-B	34800	15.0	13.5	33600	8.8	1125
042K	X42(C,U)-B+VSB-B	39500	14.5	13.0	38600	8.8	1315
042K	X49(C,U)-C+VSB-C	40000	15.5	14.0	38000	9.0	1300

Outdoor Unit Model Number DT4BE-	Indoor Unit Model Number GB5VM-	Cooling Capacity Btu/h	SEER	EER	Heating Capacity Btu/h @ 47ºF	HSPF	Nominal SCFM
018K	X25K-(A,B)	19000	15.0	13.5	18800	8.5	675
024K	X25K-(A,B)	23400	15.0	13.5	24600	8.6	675
030K	X30K-B	28400	15.0	13.5	29400	8.7	960
036K	X37K-B	34800	15.0	13.5	33600	8.8	1125
042K	X42K-B	39500	14.5	13.0	38600	8.8	1315
042K	X49K-C	40000	15.5	14.0	38000	9.0	1300

All ratings are with time delay relay.

See current ARI Directory for certified combinations and ratings.











www.nordyne.com

490C-1008 (Replaces 490C-0307)

Before purchasing this appliance, read important energy cost and efficiency information available from your retailer. Specifications and illustrations subject to change without notice and without incurring obligations.

Printed in U.S.A. (10/08)