

Universal HVAC Parts & Accessories

Barometric By-Pass Dampers

The Static Pressure Regulating Dampers, Model PCSPRD, are barometric relief dampers used to by-pass excess air pressure on zoned systems. The PCSPRDs automatically respond to the air pressure in duct as the various zone dampers open and close.

As zone dampers close off air to a number of zones, the supply air pressure in the duct system will increase. This increase in air pressure can increase the noise level and reduce the flow of conditioned air through the HVAC Unit. Using the PCSPRD solves this by automatically compensating for the excess air pressure by opening on the increased pressure and relieving the excess air. The PCSPRD helps maintain a constant air pressure in the duct system. This reduces noise that is caused by high air pressures and velocities, as well as maintains a constant volume of air (CFM) through the duct system. Maintaining a constant volume of air through the HVAC System keeps the efficiency of the system at its maximum.

The PCSPRD is available in square/rectangular and round sizes. The chart below lists the available sizes of PCSPRDs and their recommended CFM capacities.

Square and Rectangular Sizes				
<u>Size</u>	CFM	<u>Size</u>	CFM	
12"x8"	800	20"x8"	1,600	
12"x10"	1,000	20"x10"	2,000	
12"x12"	1,400	20"x12"	2,400	
Round Sizes <u>Size (</u> Diameter)	<u>CFM</u>	Size (Diameter)	<u>CFM</u>	
7"	200	12"	1,000	
8"	400	14"	1,600	
9"	600	16"	2,400	
10"	750	18"	3,000	

Calculating By-Pass Air Requirements

Determining the need for by-pass air and the size of the PCSPRD required is very simple. It can be very simply calculated by knowing the total CFM capacity of the HVAC unit (T_{CFM}) and subtracting the CFM capacity of the smallest zone (S_{CFM}) will equal the CFM of air required to be by-passed (B_{CFM}).



Once the by-pass amount of air is known, use the chart above to select an appropriately sized by-pass damper. It is always recommended to have a larger size by-pass than having one that is too small. It is much easier to reduce by-pass air through the damper or close it off than having to increase the size of the by-pass duct and/or damper.

Location

Selecting a location to place the PCSPRD is very important for overall system operation. Ideally the best place for the PCSPRD is as far away from the air handler as possible and before any zone dampers. In an extended plenum application where zones come of the side of the main trunk, the end of the extended plenum is the ideal situation.

Static Pressure Regulating Dampers

Model PCSPRD



In most residential applications however the zone dampers are right at the plenum of the air handler. In this application the only location for the PCSPRD is at the plenum. In this application, especially when the PCSPRD is ducted to the return, it is recommended that a freeze protection, Model AFC, be used as well as the supply air sensors with the zoning panel to protect the equipment from overheating or cooling due to the return by-pass.

Installation

The PCSPRDs are easily installed into any square or rectangular duct by simply cutting a 2 to 3 inch slot on the side of the duct and inserting the PCSPRD. The square/rectangular PCSPRD has a 5" wide end plate to cover over the opening. There are six pre-punched holes for self-tapping screws (provided) to be used to secure the damper to the duct.

The round PCSPRDs are also installed in-line of the duct, however the blade in already enclosed in a 10" length of duct. The PCSPRD is just like any typical length of round rigid duct, with a crimped end in the direction of the air flow.

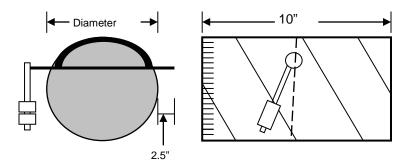
Most PCSPRD installations are typically in horizontal ducts where the PCSPRD control blade will close vertically. The PCSPRD can also be installed in vertical ducts as well, however the counter balanced, weighted arm must be adjusted to offset the weight of the blade. See installation instructions for further information on this application.

The PCSPRD has a weighted control arm that counter balances the weight of the damper blade. The weight adds pressure to the blade to control the amount of air by-passed. The weight can be adjusted up or down on the arm depending upon the amount of air to be by-passed. In addition to the adjustment of the weight the arm can also be moved in order to add leverage for the weight to push against the blade to add more resistance.

To adjust the PCSPRD, first all zones dampers must be open and the fan operating. When all dampers are open the PCSPRD should be closed. In some instances the damper may be open slightly, especially when the PCSPRD is installed as a true by-pass between the supply and return ducts. This occurs frequently when the damper is closest to the plenum.

After observing the PCSPRD position, begin closing the larger zone dampers one by one, until only the smallest zone damper is open. The PCSPRD will most likely be full open at this point. If not, adjust the weight and the arm to provide the correct amount of pressure, prior to the point of increasing the static too much where there will be a reduction in the airflow and air noise becomes an issue.

Dimensional Drawing – Round PCSPRD



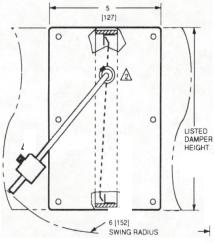
Damper Specifications

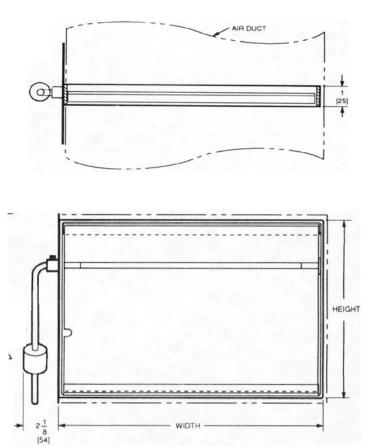
Construction	 – 22 Gauge Galvanized Steel 	
Dimensions	- 5", 6", 7", 8", 9", 10", 12", 14", 16", 18", 20"	
	Diameters.	
Temperature Rating – - 0°F to 180°F Operating, -20°F to 140°F Storage		
Humidity	- 5% to 95% Non-Condensing	
Static Pressure	– Maximum 0.5" W.C.	

Dimensional Drawing – Square and Rectangular PCSPRD

Damper Specifications

Construction	 – 22 Gauge Zinc Plated Steel Steel 	
Dimensions	- 12"x8", 12"x10", 12"x12", 20"x8", 20"x10", 20"x12"	
Temperature Rating – - 0°F to 180°F Operating, -20°F to 140°F Storage		
Humidity	- 5% to 95% Non-Condensing	
Static Pressure	– Maximum 0.5" W.C.	







Manufacturer reserves the right to discontinue or change at any time, specifications or designs without notice or without incurring obligations. Performance of the Air Cleaners will depend on house plan design, duct design and heating/cooling equipment.

8000 Phoenix Parkway | O'Fallon, MO 63368-3827

Specifications and illustrations subject to change without notice and

without incurring obligations. Printed in U.S.A. (03/11) 701D-0311

© Nortek Global HVAC LLC 2015. All Rights Reserved.